

Guidance for completing an on-line survey

TGA Consultation Hub

Version 1.1, October 2021



Copyright

© Commonwealth of Australia 2021

This work is copyright. You may reproduce the whole or part of this work in unaltered form for your own personal use or, if you are part of an organisation, for internal use within your organisation, but only if you or your organisation do not use the reproduction for any commercial purpose and retain this copyright notice and all disclaimer notices as part of that reproduction. Apart from rights to use as permitted by the *Copyright Act 1968* or allowed by this copyright notice, all other rights are reserved and you are not allowed to reproduce the whole or any part of this work in any way (electronic or otherwise) without first being given specific written permission from the Commonwealth to do so. Requests and inquiries concerning reproduction and rights are to be sent to the TGA Copyright Officer, Therapeutic Goods Administration, PO Box 100, Woden ACT 2606 or emailed to <table borders | this work in unaltered form for your own personal use or, if

Guidance Document Page 2 of 10

Contents

Intr	oduction3	
	Summary:	3
Fre	quently Asked Questions5	
	How long will the survey take to complete?	5
	Is it mandatory to answer all the sections of the survey?	5
	Can I click a link provided in the survey while I am answering the questions?	5
	Is it mandatory to answer all the questions included on my chosen page/chapter	
	Are there any special considerations that I should keep in mind while answering a question?	
	What should I do after I finish answering all/desired question on my chosen page/chapter?	6
	Can I partially complete survey and come back to it later?	6
	Can more than one person within the same organisation/household contribute to a single survey?	7
	Why am I seeing an error message when I click 'continue' after answering all the questions?	
	Can I copy and paste text into the survey?	
	Can I attach a supporting document to the survey?	7
	What should I do to save my progress on each page?	
	Can I make changes to my response after I have submitted the survey?	8

Introduction

This is a guidance document, which provides advice on how to navigate the TGA's <u>Consultation</u> <u>Hub</u> to successfully submit your feedback by answering the online survey.

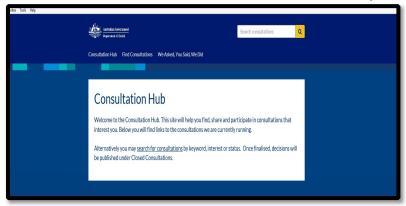
Summary

Steps for providing feedback.

Step 1: Click the link to survey that is provided for the Therapeutic Goods Administration (TGA) Consultation web page. Doing so will take you to the 'Overview' page of the survey.

Alternatively, you can go to the <u>Consultation Hub</u>, and at the top of this page you can find a search bar. Please enter name of the survey or key words related to the survey in the search bar for example 'Application Process for Inclusion' and click the magnifying glass next to it.

Guidance Document Page 3 of 10



Your search result will provide you a link to the survey, please click on the title of the survey. Doing so will take you to the <u>'Overview'</u> page of the survey.

Step 2: Links provided

At the bottom of the 'Overview' page, you will find:

- A link to the survey: 'Give Us Your Views';
- A list of related events (if any);
- Other important links (if any).

Step 3: Please click on the link 'Give Us Your Views' to start the survey. This can be found at the end of the 'Overview' page to provide your feedback.

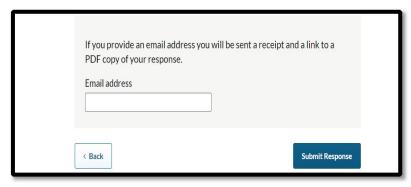
Give Us Your Views

Invitation to provide feedback - Online Survey >

Doing so will take you to the 'Consultation Contents' page please read the content and click on the 'Continue' button to proceed to the 'Privacy and Personal Information' page. After this, you will see 'Respondent Information' page. Please tell us more about yourself and your interest in the subject. This will allow us to better understand your unique needs and perspective. Questions on this page are non-mandatory. After this page, you will see the 'Introduction and background' page, followed by the 'Feedback' page. Provide us your feedback by answering question on this page.

Step 4: After you finish answering the survey, please click the 'Submit response' button located at the bottom of the last page of the survey to submit your response. Note you cannot click on the 'Submit response' button until the mandatory questions are answered.

Guidance Document Page 4 of 10



You will be provided with a receipt and a link to a PDF copy of your response if you enter an email address at the end of the survey.

Frequently Asked Questions

How long will the survey take to complete?

Typically, the survey takes 15-30 minutes to complete.

Is it mandatory to answer all the sections of the survey?

Only the consent section for <u>'Publishing your response'</u> is mandatory. Please answer the required questions on this page. Following these questions, there is a <u>'Finish'</u> button, which will allow you to submit your feedback.



Can I click a link provided in the survey while I am answering the questions?

We do not recommend that you click any links in the uploaded PDF (is any) while answering the survey. However, if choose to do so, the link may open in the same window as that of your survey. If this happens, please use the back arrow at the top left corner of your screen to return to the survey.

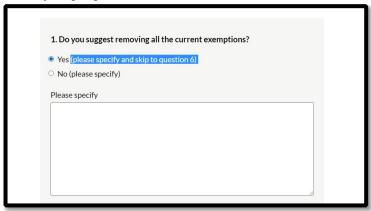
Is it mandatory to answer all the questions included on my chosen page/chapter?

No, you can choose the questions you wish to provide your feedback on, it is not mandatory to answer the entire survey. However, questions related to 'Publishing your response' are mandatory and you will not be able to submit your response if you do not answer these question.

Guidance Document Page 5 of 10

Are there any special considerations that I should keep in mind while answering a question?

Please follow the instructions while answering a question (e.g. 'skip to question X'). This is important for data analysis purposes.



Some questions will have additional elements or sub questions (e.g. '<u>Please specify'</u>). Please answer those elements wherever possible, as it will give you an opportunity to provide further information.

What should I do after I finish answering all/desired question on my chosen page/chapter?

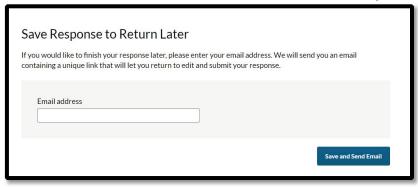
Once you finish answering questions on that page, please click on the 'Continue' button located at the bottom of that page. Doing so will take you to the next page of the survey.



Can I partially complete survey and come back to it later?

If you are not able to complete the survey in one sitting, you can click the 'Save and come back later' button. This will save your progress and allow you to complete the survey later (before the due date). Doing so will direct you to a page that will then require you to enter an email address. A link to the survey with progress so far will be sent to that email address. Please click on the link provided to resume the survey.

Guidance Document Page 6 of 10



Can more than one person within the same organisation/household contribute to a single survey?

Using the <u>'Save and come back later'</u> function, multiple people from the same responding organisation or household can contribute to a single online response for example peak organisation. The email address that was entered during the process will receive a link to the survey with progress so far. The email or the link can be forwarded to multiple people, who will be able to access the survey and fill in the sections they wish to by clicking on the link.


If more than one person is answering the survey at same time, they can accidently overwrite each other's work. It is strongly advised that the contributing members should communicate with each other to avoid such situations. We would suggest that each contributor waits until the previous contributor confirms that they have finished filling in the survey and have clicked the 'Save and come back later' button.

Once the survey is complete, the people contributing to the response should agree when the response is ready to be submitted. One of the members then should progress through to the submission page and click the <u>'Submit response'</u> button.

Why am I seeing an error message when I click 'continue' after answering all the questions?

The error message indicates that you have submitted a response in a format that is not acceptable for that particular question.

For example:



Can I copy and paste text into the survey?

You can copy and paste text into the survey wherever the survey permits free text answers.

Can I attach a supporting document to the survey?

You can attach a supporting document into the survey wherever the format allows you to do so. Not every survey will have this option.

Guidance Document Page 7 of 10

What should I do to save my progress on each page?

To save the progress on a page, you need to click a button such as <u>'Continue'</u>, <u>'Save and come back later'</u>, <u>'Finish'</u> located at the end of the page. This ensures that the data you have entered has been saved. You will lose your progress if you navigate away without clicking on a button.

The portal does not receive and register the data entered on a page unless you click on a button.

Can I make changes to my response after I have submitted the survey?

Your responses cannot be edited once you have clicked the <u>'Submit response'</u> button. However, a request to make changes to the responses can be considered by the TGA on a case-by case basis.



Further information:

For more information or further question on how to provide your feedback online, please contact devices@tga.gov.au or call us on 1800 141 144.

Guidance Document Page 8 of 10

Version history

Version	Description of change	Author	Effective date
V1.0	Original publication	Medical Devices Surveillance Branch	September 2020
V1.1	Amended title of Consultation Hub from Department of Health to TGA to reflect change of platform	Medical Devices Surveillance Branch	October 2021

Guidance Document Page 9 of 10

Therapeutic Goods Administration

Email: <u>info@tga.gov.au</u> Phone: 1800 020 653 Fax: 02 6203 1605 <u>https://www.tga.gov.au</u>